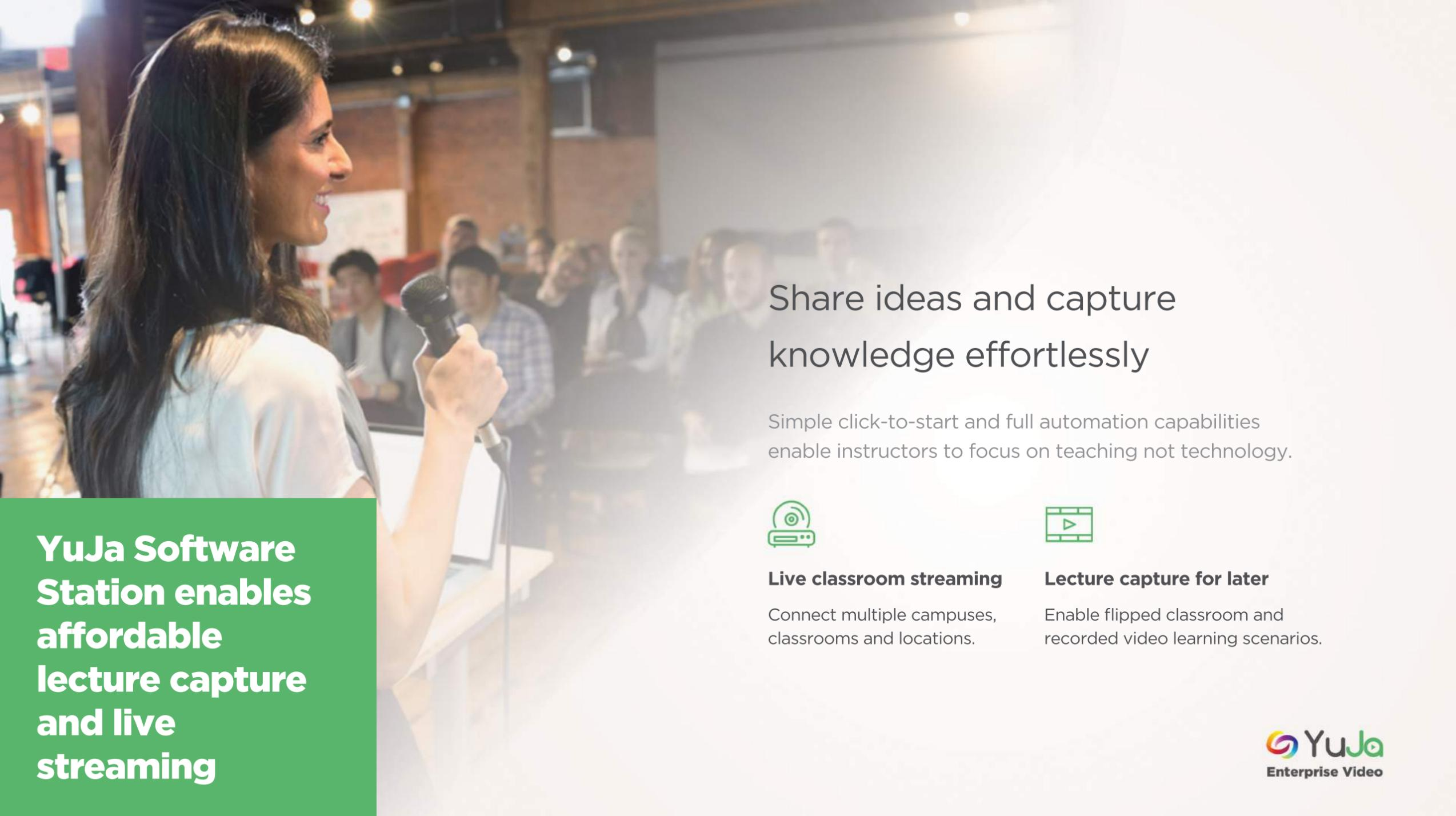




YuJa Software Station - Capture and Live Streaming



**YuJa Software
Station enables
affordable
lecture capture
and live
streaming**

Share ideas and capture knowledge effortlessly

Simple click-to-start and full automation capabilities enable instructors to focus on teaching not technology.



Live classroom streaming

Connect multiple campuses, classrooms and locations.



Lecture capture for later

Enable flipped classroom and recorded video learning scenarios.

The easiest way to record and broadcast lectures

Create a portable station for any classroom or conference room



Flexible course delivery across multiple locations



Student can view live broadcasts using any television or computer

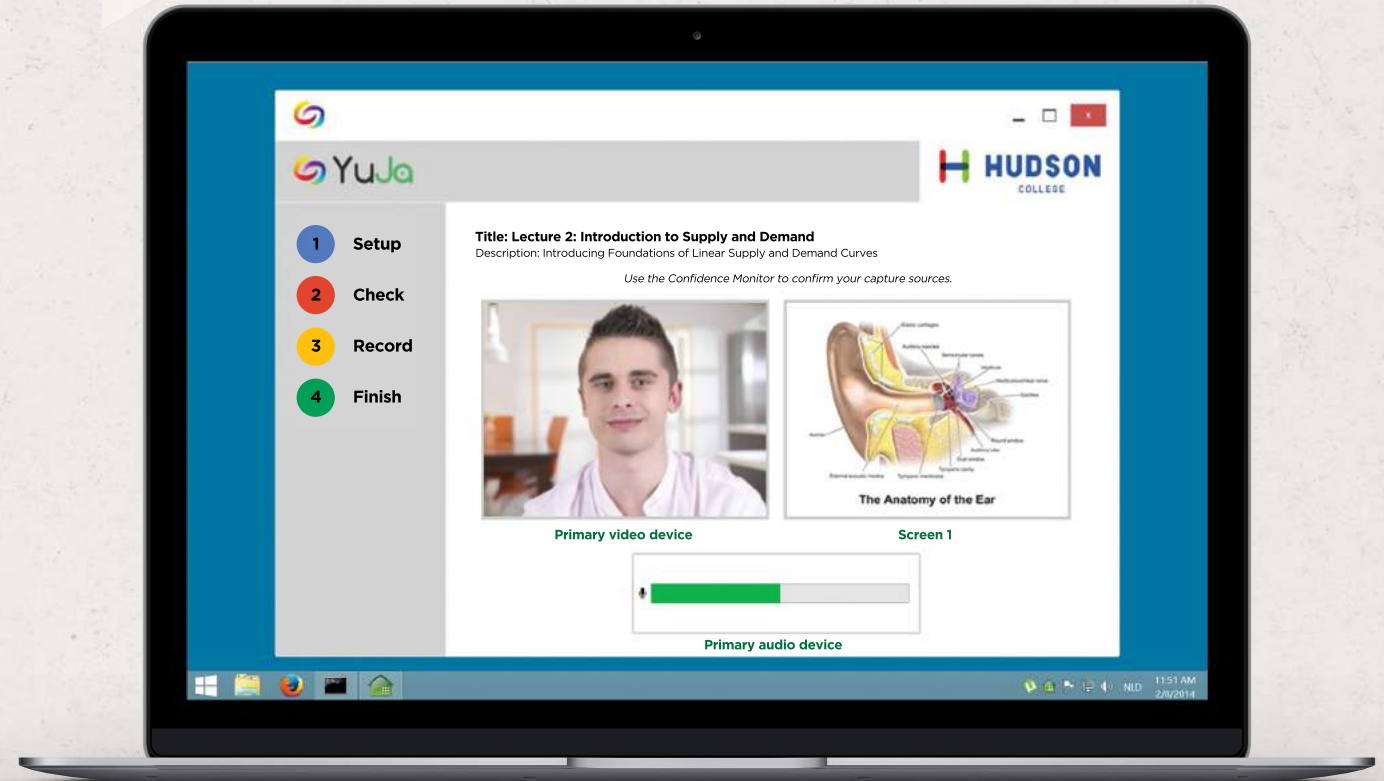


Instructors present naturally using slides, audio, video and peripherals



Access captures using a browser, phone or tablet

Your computer is a broadcasting and capture station



Installers For:



YuJa
Enterprise Video

Interactive multi-stream player with deep search, viewing and note-taking capabilities

01.

Multi-stream audio and
video capture
(up to 6 streams)

02.

Share slides, document
cameras, smartboards,
and more

03.

Automatic
auto-captioning
for all captures

04.

Private digital
note-taking and
student bookmarking

The screenshot displays the Hudson YuJa Enterprise Video player interface. The main content area shows a lecture titled "The Economics of Supply and Demand" with a subtitle "Basic concept of microeconomics". The lecture is divided into sections: "Centralized Economic Organizations" (with a list of bullet points: Agrarian society, Former Soviet Union, Cuba, North Korea, China?, Bureaucracy) and "Buying and Selling in the Free Market". A video stream shows a woman speaking. The interface includes a search bar (7), a contents menu (6), a video player (1), a slide thumbnail (2), a video player (3), a video player (4), and a video player (5). The bottom of the interface features a progress bar (2:32 / 6:19), a volume icon, a lightning bolt icon, a play/pause icon, a full screen icon, a settings icon, a speed icon (X1.2 SPEED), a CC icon, and a share icon.

05.

Optical character
recognition of
slide text contents

06.

Auto-creation of
an editable table
of contents

07.

IntuitiveSearch offers
powerful word and
phrase search

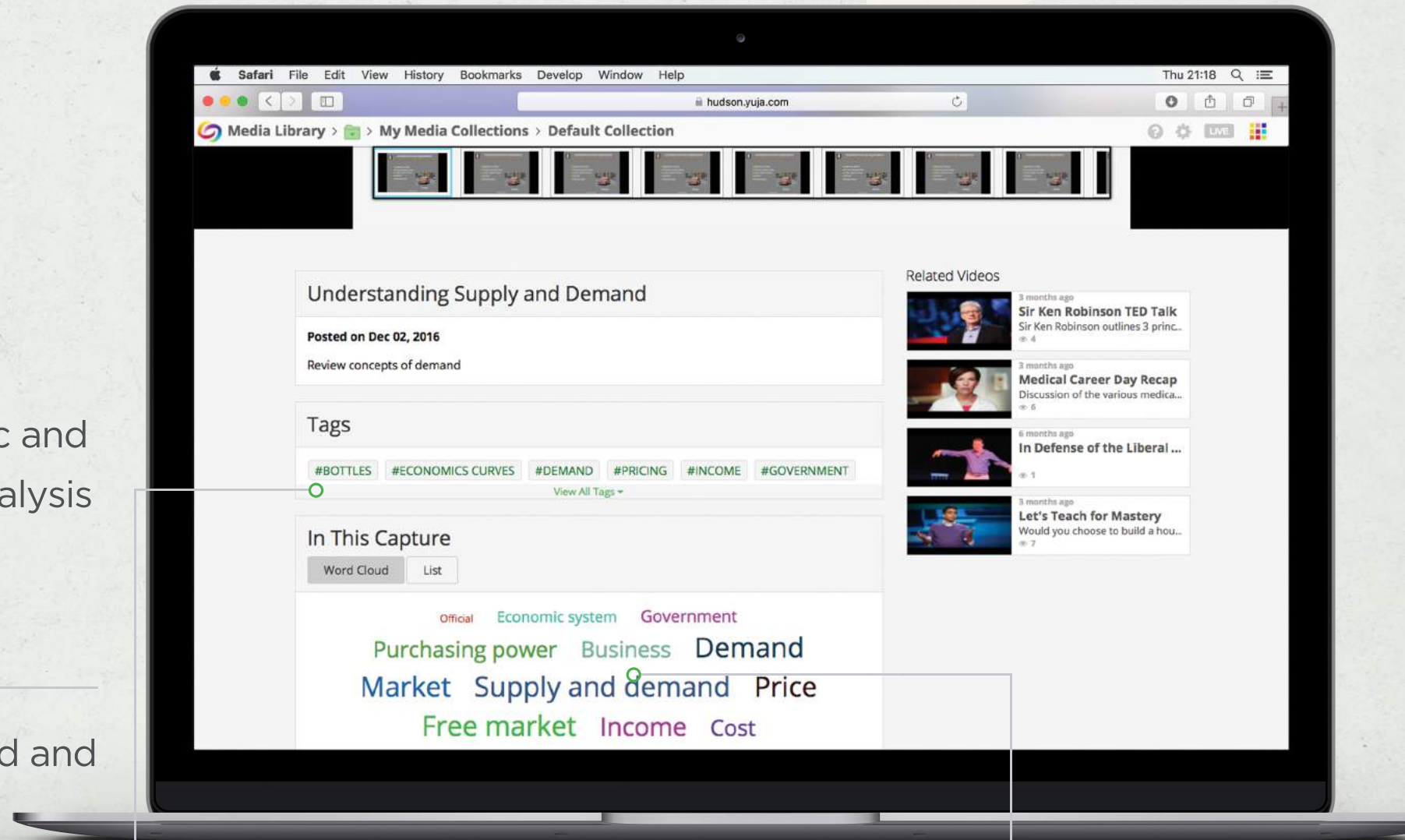


» Industry's first automatic and deep semantic meaning analysis and categorization of the captured content

» Industry's first integrated and automatic voice-to-text captioning available shortly after the capture is processed

Creates super topic keyword tags automatically

Categorizes the topics within the lecture





**An affordable
way to build
a connected
classroom**

Video
Cameras
& Mics

Smartboards,
Doc-cams,
Projectors

Computer
Screens

Touch
Panels

Integration with our social learning and video collaboration cloud

We offer an integrated cloud platform

An integrated enterprise video platform
to fit any learning enterprise



Live course webcast and lecture capture

Capture and broadcast
the learning and activity
within a classroom



Teaching-centric video collaboration

Host impromptu
meetings, office hours,
tutorials and online
lectures



Social learning and group collaboration

Real-time group
collaboration and
after-class student
engagement



Mobile learning and course engagement

Mobile phone and tablet
integration for on-the-go
learning



Contact

Toll-free: 1-888-257-2278
E-mail: support@yuja.com
Web: www.yuja.com

Silicon Valley Office

2168 Ringwood Ave.
San Jose, CA 95131

Kitchener-Waterloo Office

Region of Waterloo
4 Third Avenue
Kitchener ON N2C 1N6

Toronto Office

116 Sheppard Ave West
Second Floor
Toronto, ON M2N 1M5



**An integrated enterprise
video platform to fit
any learning enterprise.**

